400 W (A.E.S.)
AES POWER HANDLIN

40 Hz - 4 kHz FREQUENCY RESPONS

2.5" / 63.5 mm

97 dB SENSITIVITY (1W/ 1m) 4.6 mm Xmax

- High-power driver designed for 2 way pro-sound applications.
- Ideally suited for small sealed floor wedges or medium sized vented enclosures.
- Can be used for monitors or bass guitar applications.

**SOVEREIGN 15-400LF** 

 Optimised cone pulp offering increased strength, durability and performance.

#### **ELECTRO ACOUSTIC SPECIFICATIONS**

Nominal Chassis Diameter	15" / 381 mm
Impedance	8 Ohm
Power Handling	400 W (A.E.S.)
Peak Power (6dB Crest Factor)	1600 W (A.E.S.)
Usable Frequency Range -6dB	40 Hz - 4 kHz
Sensitivity (1 w - 1 m)	97 dB
Moving Mass inc. Air Load	74.6 grams
Minimum Impedance Zmin	7.2 Ω
Effective Piston Diameter	15.03" / 381.76 mm
Magnet Weight	56 oz
Magnetic Gap Depth	0.39" / 10.00 mm
Flux Density	0.97 Tesla
Coil Winding Height	0.74" / 19.00 mm
Voice Coil Diameter	2.5" / 63.5 mm

SOVEREIGN 15-400LF | BASS DRIVER

THE SOVEREIGN SERIES

### **MOUNTING / SHIPPING INFORMATION**

Overall Diameter	15" / 381 mm
Width Across Flats	N/A
Flange Height	0.35" / 8.89 mm
Baffle Hole Diameter F/M	13.85" / 351.79 mm
Baffle Hole Diameter R/M	13.85" / 351.79 mm
Gasket Supplied	Front & Rear
Outer Fixing Holes	8x Ø 6.35 mm on 14.56" / 369.2 mm PCD
Inner Fixing Holes	N/A
Depth	6.61" / 167.89 mm
Weight	12.34 lb / 5.60 kg
Recommended Enclosure Volume	2.11 - 4.41 cu ft / 60 - 125 Litres
Shipping Weight	14.55 lb / 6.60 kg
Packing Carton Dimensions	(W) 410 (D) 410 (H) 210 mm

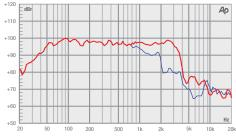
#### THIELE SMALL PARAMETERS

FS Hz	41 Hz
RE Ohms	5.8 Ω
Qms	7.600
Qes	0.620
Qts	0.570
Vas Ltr	210.00 Litres
Vd Litres	0.516 Litres
CMS (mm/N)	0.202 mm/N
BL T/m	13.52 T/m
Mms (grms)	74.6 grams
Xmax (mm)	4.6 mm
Sd (cm <sup>2</sup> )	855.3 cm <sup>2</sup>
Efficiency %	1.980%
Le (1k Hz)	2.08 mH
EBP	66.13 Hz

## MATERIALS OF CONSTRUCTION

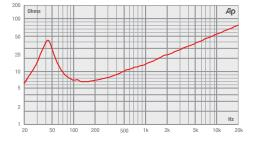
Former Material	Glass Fibre
Voice Coil	Copper
Magnet Material	Ferrite
Chassis	Pressed Steel
Cone	Curvilinear Paper
Surround / Edge Termination	Polyvinyl Damped Dbl. Half Roll Linen
Dust Dome	Paper
Connectors	Solder Tag
Polarity	Positive voltage at red terminal causes forward motion of cone

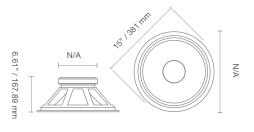
# FREQUENCY RESPONSE DATA\*



† Half space response measured in a 975 Litre sealed box.

#### **IMPEDANCE**





<sup>\*</sup> Please enquire about alternative impedances.

<sup>\*</sup> A.E.S. power handling test. Pink noise bandpass filtered at 12 dB per octave with cutoff frequencies of 45 Hz and 450 Hz. Driver mounted in free air, test signal applied at rated power for two hours.

<sup>\*</sup> Please note that the frequency response measurements are supplied for comparison only and are not a measure of the low frequency performance which may be achieved in a fully optimised system.